www.repanet.at



RepaNet Re-Use- und Reparaturnetzwerk Österreich



# Green Jobs with Re-Use

Matthias Neitsch, April 2016



## **Sustainable Consumption: emotional basis**

# Recycling does not question traditional consumtion patterns.

## Re-Use does!!!



## recycling versus re-use....





## recycling versus re-use....







## recycling versus re-use....







## disposal versus re-use....

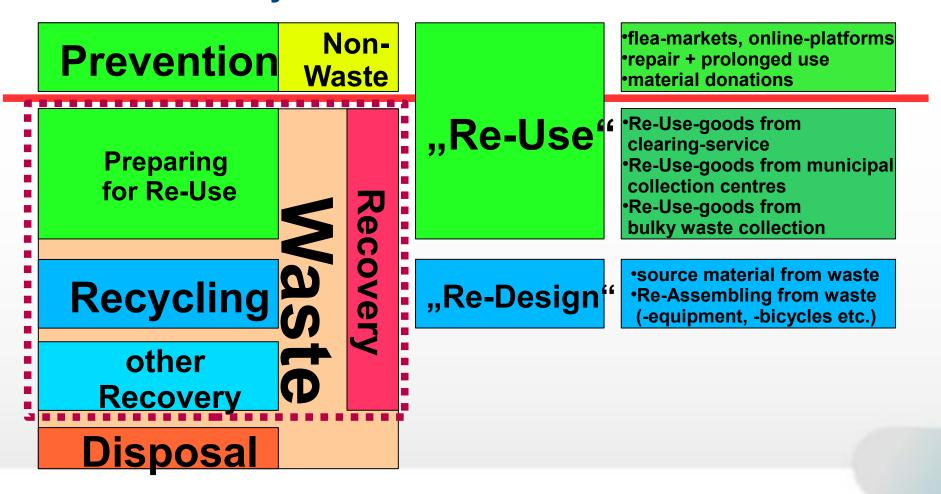






## **Legal Framework of Re-Use**

#### Waste Hierarchy: EU-Waste Framework Directive 2008:





Currently there is **growing demand** for used, cheap quality goods, but **not enough supply**, because many potentially **re-usable goods are destroyed** in recycling or landfill.

It must be our goal to change this!



#### Re-Use - Jobs

## jobs per 10.000 t of municipal waste:

incineration: 1

landfill: 6

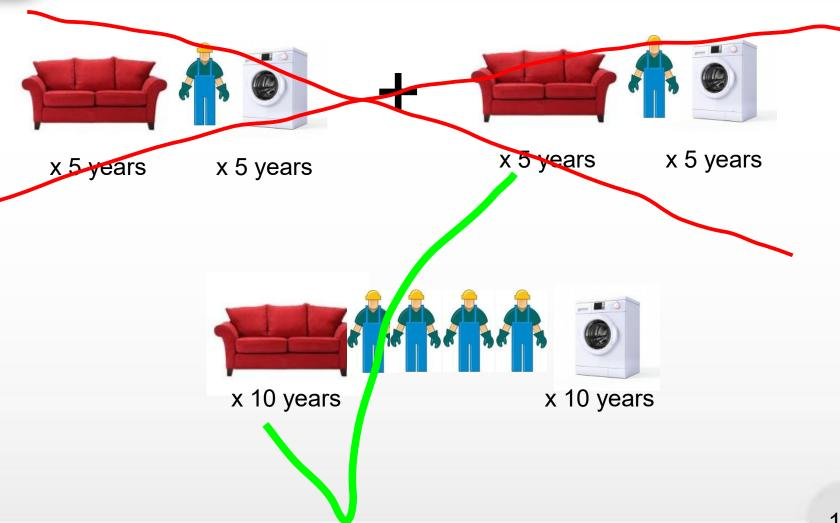
Recycling-value chain: 36

Re-Use-value chain: 300 - 800

# => Re-Use is economically feasible!



## Re-use: Saving ressources creates jobs





## Social re-use enterprises reduce social costs & poverty.


They produce more regional benefit than they receive subsidies.

# => re-use is economically feasible!



### Jobs durch Re-Use

## 150 new jobs in Austria by re-use of washing machines!



12



## WEEE-re-use



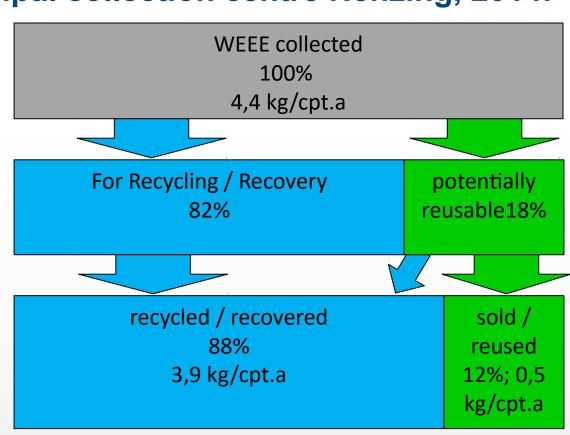




#### **Mass Potential WEEE-Re-Use**

## Pilot action in municipal collection centre Nenzing, 2014:

- 1.580 kg WEEE collected
- separately as potentially
- reusable
- = 18% of total collected
- big & small appliances
- 1.040 kg or 118 pieces
- · effectively sold
- = 65 mass% of WEEE
- collected separately as
- potentially reusable
- 58% of pieces of WEEE
- collected separately as potentially reusable
- 12% of total collected big & small appliances



Quelle: TB Hauer



### **Example: textile collection**

### Oldest re-use-collection: textiles

collection textiles and shoes:
 35.000 t/year:

ca. 4,3 Kg/capita

 percentage sale in Austria by social economy:

ca. 5% of total collection ca. 13% of social economy collection

percentage of social economy collection of total collection:
 ca. 35 – 40%

 total Re-Use (inland and abroad) ca. 50% of total collection





### **Example: construction & demolition**

## So far unrealized potential: demolition / construction

- Re-Use Potential ca. 5 80% of mass of building, depending on age and condition, total ca. 10%
- ca. 3 Mio t demolition waste / year in Austria
- => Re-Use-Potential at 10% = 300,000 t!
- · => ca. <u>18.000 new Jobs</u>
- 60% CO2-reduction
- Good Practices in D, CH, B, F, UK





## **EU Circular Economy – package, Dec. 2015:**

## Jobs through Circular Economy

- Flanders: 1% of total municipal waste curently re-used,
  78 Jobs per 1000 t Re-Use
- would mean for Austria: <u>3.000 Jobs</u> currently not realized!

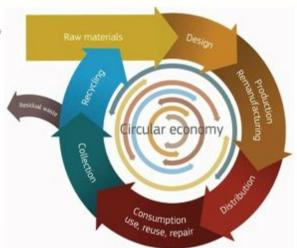


(55% repair / secondhand; 27% waste / recycling; 18% loan services)

Scenario 1 (Status quo prolongated): plus 5.000

Scenario 2 (current trends prolongated): plus 25.000

Scenario 3 (ambitious): plus 55.000





## regional (provincial) re-use - networks

More than 150 Organisations involved (social, municipal, private)!

re-use box

**Upper Austria** 

Implementation of re-use

growing re-use-amounts;

network nearly finished;

#### **Federal Ministry of Environment:**

Standards, regulations, coordination, know how exchange:

national re-use-platform

#### Salzburg

Feasibility study, pilot actions

#### Vorarlberg

feasibility study, second pilot phase finished, full implementation of WEEE re-use 2016

#### **Tirol**

feasibility study, second pilot phase finished roll out in progress

#### no implementation

activities yet

Carinthia

#### Source: Österreichisches Ökologie-Insitut 2012, adapted by M. Neitsch

#### **Lower Austria**

no implementation activities yet

#### Vienna

City runs 2 own re-use shops with social enterprise as subcontractor

#### **Pannonia**

Masterplan, Pilot actions, roll out in progress; re-use box

#### **Styria**

various decentralized implementatuion activities supported by province



#### **Good Practices**

ReVital.

Upper Austria: quality label "ReVital"

 85 collection points (of 185 municipal waste collection centres)

 8 social re-use facilities

 17 Re-Use-Shops in all districts

 2014: 706 t sold (without textiles, without donations)

- 1,4 Mio inhabitants
- 240 jobs





ReVita



## **Good Practices**

## ReVital-Shop & Label







## **Regional Re-Use - Networks**





## **Tyrol**





## **Regional Re-Use - Networks**




Results Salzburg Stadt





## **Regional Re-Use - Networks**

**Styria** 











## Re-Use - Shop







## Upcycling Design







## **Good Practices**





## **Good Practices**



## Furniture re-use partnership Styria





## RepaNet: re-use needs a lobby!

- special interest group of social re-use enterprieses and repair networks in Austria
- currently 28 full members, 5 sustaining members
- working for better framework conditions for re-use
- promoting job creation for disadvantaged persons in the field of re-use



## RepaNet topics:

- re-use
- repair services, repair cafés, repair do-it-yourselfseminars
- recycling, up-cycling-design
- secondhand, used goods
- re-design, trash-design, upcycling
- WEEE
- textile collection, sorting, sales
- new: re-use in construction and demolition



## Thank you for your attention!

### RepaNet – Re-Use- and Repair Network Austria

Association for re-use, resource protection and employment in environmental services
A - 1040 Wien, Trappelgasse 3/1/18, Austria

www.repanet.at

Matthias Neitsch managing director neitsch@repanet.at +43 / 699 / 100 51 038